SIZE ODR60A20 OFFSHORE DRILLING RIG WINCH

WARNING

These Winches are not to be used for lifting or lowering people

LUBRICATION

Warning: Lubricate the motor before using the Winch. To avoid leakage during shipment, the oil was drained from the motor. A quantity of oil sufficient for one filling is contained in the can packed with the Winch. Before using the Winch, make sure the Drain Plugs (2) are screwed securely into place; then unscrew the Vent Cap (4) and pour the entire contents of the can into the opening in the top of the Motor Case (1).

Motor Lubrication

Check oil daily and maintain level with opening in the side of the Motor Case.

When the Winch is subjected to temperatures above freezing: After the Winch has been idle for several hours or overnight, loosen the Drain Plug (2) located at the bottom of the Motor Case (1) and allow the accumulated water to drain out. After draining the water, tighten the Plug in the bottom and remove the Plug (2) on the side of the Motor Case. Unscrew the Vent Cap (4) and pour a sufficient quantity of the recommended oil through this opening to bring the oil level, within the Motor Case, up to the side opening. Replace the Plug and Vent Cap.

When the Winch is subjected to freezing temperatures: Allow the Winch to remain idle long enough for the water content in the Motor Case (1) to separate from the oil, but not long enough for it to freeze. Drain the water and replenish the oil as above. Should this procedure be impractical, drain the entire contents of the Motor Case immediately after operation ceases and pour the oil back into the Motor Case before resuming operation. If not drained, a sufficient quantity of water will eventually accumulate so that the Oil Splasher (37), which is attached to the Crank (36), will freeze fast.

For Temperatures 30° to 80°F (0° to 26°C): Use Ingersoll-Rand Pneu-Lube® Medium Oil No. 50 or SAE 20 or 20W Motor Oil.

For Temperatures below 30°F (0°C): Use SAE 10 or 10W Motor Oil.

For Temperatures above 80°F (26°C): Use SAE 30 Motor Oil.

Throttle Valve Lubrication

Weekly, insert a small quantity of Ingersoll-Rand Light Grease No. 28 or a good quality No. 2 cup grease into the Grease Fittings (14) located in the Valve Chest (10). Two or three strokes from the No. P25-228 Grease Gun is ample for each Fitting. (Continued on Page 11.)

HOW TO ORDER

Order all repair parts for your Ingersoll-Rand Tool by the NAME and NUMBER shown in the Repair Part List section. NEVER use the illustration numbers which appear in the first column.

For prompt service and genuine Ingersoll-Rand parts, place orders with the nearest Ingersoll-Rand Office or Authorized Distributor.

Notice: The use of other than genuine Ingersoll-Rand replacement parts may result in decreased tool performance and increased maintenance, and may, at the Company's option, invalidate all warranties.

Refer All Communications to the Nearest Ingersoll-Rand Office or Distributor.

© Ingersoll-Rand Company 1979

Printed in U.S.A.



Form P6264 Edition 2 March, 1979

Size ODR60A20 Offshore Drilling Rig Winch

PART NUMBER FOR ORDERING_ PART NUMBER FOR ORDERING. • 30 HU-556 1 K5M-501 HU-869 2 D02-402 31 32 Throttle Lever Latch Spring....... HU-567 3 KU-543 33 HU-842 R4K-302 Throttle Lever Pin KU-888 34 HU-870 Throttle Lever Pin Cotter (2) D02-524 E5UD-947 35 KU-412 D02-303A K5M-A516 5 D02-421 Crank Bare (consists of 2 matched parts which are 36 D02-891 6 KU-516 D02-889 37 KU-540 8 6CND-233-1/2 38 Oil Splasher Long Rivet (2) KU-541 9 D02-893 Oil Splasher Short Rivet (2) KU-542 10 KK5UM-545 39 KU-519 HU-538 11 40 KU-520 12 K5M-525S D02-317 KU-945S 41 13 42 D02-330 14 Grease Fitting (2)......... 23-188 43 K5M-509 15 D02-553 44 Connecting Rod Ring (2) KU-510 D02-402 16 45 KU-546A KU-511 17 46 KU-518 18 KU-548 47 KU-895 19 D10-322 20 KU-940 48 KU-505 49 K5W-A513A 21 HU-942 50 KU-337 2.2 D10-280 Oil Regulating Piston Ring (1 for each Piston) 23 51 KU-338 KU-943 ILA902A9-589 Retaining Ring (2 for each Piston) Reverse Valve 24 52 K5W-514 for Winch with standard brake KU-944 53 for Winch with automatic brake KU-507 KU-744 54 215-13 25 Rotary Valve 55 KU-504 KU-526A 56 K5M-592 for underwinding Winch KU-526RA 57 215-36 26 KU-527 58 A-67 27 HU-527 K5W-99 28 KU-555A

29

D02-553

R4K-302

^{*} Not illustrated.

Old style Pistons No. KU-513 required the use of No. KU-514 Piston Wrist Pins which included caps. The K5W-A513A Piston Assembly uses Wrist Pins which do not have caps. If any old style Piston is to be replaced, order and install five K5W-A513A Piston Assemblies and five K5W-514 Piston Wrist Pins. Individual new style parts are not interchangeable with corresponding old style parts.

[•] To keep downtime to a minimum, it is desirable to have on hand certain repair parts. We recommend that you stock one (pair or set) of each part indicated by a bullet (•) for every four tools in service.

BASE, ROPE DRUM AND GEAR PARTS

PART NUMBER FOR ORDERING ...

Section			V
66 Motor Mounting Bracket 67 Rope Drum 67 Rope Drum 68 Wire Rope Set Screw (2) 68 Wire Rope Set Screw (2) 69 Drum Shaft 69 Drum Shaft 70 Drum Packing 70 Drum Packing 71 Drum Bearing (2) (Hyatt CW99212 or its equivalent) 69 Trum Bearing Plate (4) 71 Drum Bearing Plate (4) 72 Drum Shaft Short Set Screw 73 Drum Shaft Short Set Screw 75 Drum Shaft Short Set Screw 76 Motor Shaft 77 Motor Pinion Key 78 Motor Shaft Prinion 79 Motor Shaft Prinion 70 Motor Shaft Bearing 70 Motor Shaft Bearing 71 Motor Shaft Bearing 72 Motor Shaft Bearing 73 Motor Shaft Bearing 74 Motor Shaft Bearing 75 Motor Shaft Bearing 76 Motor Shaft Bearing 77 Motor Shaft Bearing 78 Motor Shaft Bearing 79 Motor Shaft Bearing 70 Motor Shaft Bearing 70 Motor Shaft Bearing 71 Motor Shaft Bearing 72 Motor Shaft Bearing 73 Motor Shaft Bearing 74 Motor Shaft Bearing 75 Motor Shaft Bearing 76 Motor Shaft Bearing 77 Motor Shaft Bearing 78 Motor Shaft Bearing 80 Intermediate Gear 81 Intermediate Gear 84 Mutu-363 81 Intermediate Gear Bushing 82 Intermediate Gear Bushing 83 Fiber Washer 84 Gear Case 84 Mutu-363 84 Gear Case 84 Mutu-363 85 Gear Case Screw (10) 86 Lock Washer (10) 87 Drive Shaft Mutu-Shaft 89 Drive Shaft 89 Drive Shaft 89 Drive Shaft 89 Drive Shaft 80 Lock Ball 89 Drive Shaft Inner Bearing 80 Clutch Jaw Lock Ball 80 Drive Shaft Unter Bearing 80 Clutch Jaw Lock Spring 80 Clutch Jaw Lock Spring 81 Mutu-864 84 Hu-865 85 Lock Hu-865 86 Lock Hu-865 87 Clutch Eccentric Shaft 80 Lock Hu-866 80 Clutch Lever 80 Hu-866 81 Hu-866 82 Latch Spring 81 Hu-867 82 Latch Spring 83 Clutch Lever 84 Hu-865 85 Lock Washer 84 Hu-865 86 Lock Washer 85 Lock Washer 86 Lock Washer 87 Drive Shaft Nut Lock 86 Lock Washer 87 Drive Shaft Nut Lock 87 Lock Washer 88 Drive Shaft Nut Lock 80 Lock Washer 80 Drive Shaft Nut Lock 80 Lock Washer 80 Drive Shaft Nut Lock 81 Lock Washer 81 Lock Washer 81 Lock Washer 82 Lock Washer 82 Lock Washer 84 Dock Washer 84 Lock Sp	65	Base	K4UL-564A
67 Rope Drum			
68 Wire Rope Set Screw (2) 215-140 69 Drum Shaft KAUL-459 70 Drum Packing 207-136 71 Drum Bearing (2) (Hyatt CW99212 or its equivalent)	67		K4UL-324
69 Drum Shaft 70 Drum Packing 207-136 ↑ 71 Drum Bearing (2) (Hyatt CW99212 or its equivalent). K4U-466 7 73 Drum Bearing Plate (4) K4U-469 7 74 Drum Bearing Plate (4) K4U-469 7 75 Drum Shaft Short Set Screw HU-867 7 75 Drum Shaft Long Set Screw HU-867 7 76 Motor Shaft . K4UL-316B 7 77 Motor Pinion Key EEC-768 8 Motor Shaft Bearing K4U-319B 9 Motor Shaft Bearing Seal. R10V-310 1 Intermediate Gear Bushing K4U-368 8 1 Intermediate Gear Bushing K4U-363 8 1 Intermediate Gear Bushing Retainer K4U-364 8 1 Intermediate Gear Bushing Retainer K4U-353 8 2 Intermediate Gear Bushing Retainer K4U-353 8 3 Fiber Washer. K4U-353 8 4 Gear Case. K4U-353 8 5 Gear Case Screw (10) 121-148 8 6 Lock Washer (10) 101-322 8 7 Gear Cover K4U-352 8 8 Grease Fitting 23-1188 8 9 Drive Shaft Gear Bushing HU-865 9 1 Clutch Jaw Lock Spring K4U-863 9 1 Clutch Jaw Lock Spring K4U-863 9 2 Clutch Jaw Lock Spring HU-864 9 3 Drive Shaft Inner Bearing 2325-41 9 1 Drive Shaft Inner Bearing 1235-63 10 Clutch Lever HU-860 100 Clutch Lever HU-860 100 Clutch Lever HU-860 101 Clutch Lever HU-860 102 Latch Spring HU-860 103 Clutch Lever HU-860 104 Clutch Lever HU-860 105 Base Bolt (8) K6U-755 107 Base Bolt (8) K6U-755 108 Grease Pitut (8) DU-562 109 3 %* Lock Washer (8) DU-562 100 DU-190 Shaft Nut Lock 1215-74	68	1 •	
▼ 71 Drum Backing 207-136 ▼ 71 Drum Bearing (2) (Hyatt CW99212 or its equivalent) K4U-466 73 Drum Bearing Plate (4) K4U-469 74 Drum Shaft Short Screw HU-867 75 Drum Shaft Long Set Screw HU-868 76 Motor Shaft K4UL-316B 77 Motor Pinion Key EEG-768 8 Motor Shaft Pinion K4U-319B • 79 Motor Shaft Bearing K4U-389B • 79 Motor Shaft Bearing K4U-369 80 Intermediate Gear K4U-364 81 Intermediate Gear Bushing K4U-364 81 Intermediate Gear Bushing Retainer K4U-362 82 Intermediate Gear Bushing Retainer K4U-362 83 Fiber Washer K4U-362 84 Gear Case K4U-353 85 Gear Case Screw (10) 215-148 86 Lock Washer (10) 201-322 87 Gear Cover K4U-352 88 Grease Fitting 32-188 89 Drive Shaft Outer Bearing 44U-358	69	•	
● 71 Drum Bearing (2) (Hyatt CW99212 or its equivalent). K 4U-466 73 Drum Bearing Plate (4) K4U-469 74 Drum Shaft Short Set Screw HU-867 75 Drum Shaft Long Set Screw HU-868 76 Motor Shaft L K4UL-316B 77 Motor Pinion Key EEC-768 78 Motor Shaft Pinion K4U-319B • 79 Motor Shaft Bearing K4U-389B • Motor Shaft Bearing Seal. R10V-310 80 Intermediate Gear K4U-363 81 Intermediate Gear Bushing K4U-363 82 Intermediate Gear Bushing Retainer K4U-363 83 Fiber Washer K4U-363 84 Gear Case K4U-351 85 Gear Case Screw (10) 215-148 86 Lock Washer (10) D10-322 87 Gear Case Screw (10) 215-148 89 Drive Shaft K4U-352 88 Grease Fitting 23-188 90 Clutch Jaw Lock Ball. G601-65 91 Clutch Jaw Lock Spring K4U-363			
73 Drum Bearing Plate (4) K4U-469 74 Drum Shaft Short Set Screw HU-867 75 Drum Shaft Long Set Screw HU-868 76 Motor Shaft Secrew KAUI-316B 77 Motor Shaft Pinion KAU-199B * Motor Shaft Bearing KAU-199B * Motor Shaft Bearing Seal R10V-310 80 Intermediate Gear KAU-363 81 Intermediate Gear Bushing KAU-363 82 Intermediate Gear Bushing Retainer KAU-362 83 Fiber Washer KAU-353A 85 Gear Case KAU-353A 85 Gear Case Screw (10) 215-148 86 Lock Washer (10) D10-322 87 Gear Cover KAU-352 88 Grease Fitting 23-188 90 Chutch Jaw Lock Ball G601-65 91 Clutch Jaw Lock Ball G601-65 92 Clutch Jaw Lock Plug HU-864 93 Drive Shaft Outer Bearing 2325-41 94 D			- · · - · •
744 Drum Shaft Short Set Screw HU-867 75 Drum Shaft Long Set Screw HU-868 76 Motor Pinion Key EEG-768 78 Motor Shaft Pinion K4U-319B ● 79 Motor Shaft Bearing K4U-589B Notor Shaft Bearing Seal R10V-310 80 Intermediate Gear K4U-364 81 Intermediate Gear Bushing K4U-363 82 Intermediate Gear Bushing Retainer K4U-362 83 Fiber Washer K4U-871 84 Gear Case K4U-373 85 Gear Case K4U-352 87 Gear Cover K4U-352 88 Grease Fitting 23-188 89 Drive Shaft K4U-352 80 Clutch Jaw Lock Ball G601-65 91 Clutch Jaw Lock Spring K4U-863 92 Clutch Jaw Lock Spring K4U-864 93 Drive Shaft Inner Bearing 2325-41 95 Clutch Jaw Lock Plug HU-864 93 Dr	73		
75 Drum Shaft Long Set Screw	74		
76 Motor Shaft K4UL-316B 77 Motor Pinion Key EEG-768 8 Motor Shaft Pinion K4U-319B • 79 Motor Shaft Bearing K4U-589B • Motor Shaft Bearing Seal R109-310 1 Intermediate Gear K4U-364 81 Intermediate Gear Bushing Retainer K4U-362 82 Intermediate Gear Bushing Retainer K4U-362 84 Gear Case K4U-353A 85 Gear Case K4U-353A 86 Lock Washer (10) D10-322 87 Gear Cover K4U-352 88 Grease Fitting 23-188 89 Drive Shaft K4U-358 90 Clutch Jaw Lock Ball G601-65 91 Clutch Jaw Lock Spring K4U-363 92 Clutch Jaw Lock Plug HU-864 93 Drive Shaft Inner Bearing 2325-41 94 Drive Shaft Outer Bearing 2325-41 95 Clutch Jaw K4U-568 6 Clutch Lecentric Roller	75		
77 Motor Pinion Key EEG-768 78 Motor Shaft Pinion K4U-319B • 9 Motor Shaft Bearing K4U-389B • • Motor Shaft Bearing Seal R10V-310 80 Intermediate Gear K4U-364 81 Intermediate Gear Bushing Retainer K4U-363 82 Intermediate Gear Bushing Retainer K4U-362 83 Fiber Washer K4U-353A 84 Gear Case K4U-353A 85 Gear Case Screw (10) 215-148 86 Lock Washer (10) D10-322 87 Gear Cover K4U-352 88 Grease Fitting 23-188 89 Drive Shaft 1 K4U-352 89 Drive Shaft 1 K4U-352 90 Clutch Jaw Lock Ball G601-65 91 Clutch Jaw Lock Spring K4U-368 92 Clutch Jaw Lock Plug HU-864 93 Drive Shaft Inner Bearing 2325-41 94 Drive Shaft Outer Bearing 215-63 96	76	1	- -
78 Motor Shaft Pinion K 4U-319B ● 79 Motor Shaft Bearing K 4U-589B • Motor Shaft Bearing Seal R10V-3110 80 Intermediate Gear K 4U-364 81 Intermediate Gear Bushing K 4U-362 82 Intermediate Gear Bushing Retainer K 4U-362 83 Fiber Washer K 4U-871 84 Gear Case K 4U-333A 85 Gear Case K 4U-353A 86 Lock Washer (10) D10-322 87 Gear Cover K 4U-352 88 Grease Fitting 23-188 89 Drive Shaft K 4U-358 90 Clutch Jaw Lock Spring K 4U-358 91 Clutch Jaw Lock Plug HU-864 92 Clutch Jaw Lock Plug HU-864 93 Drive Shaft Outer Bearing 2325-41 94 Drive Shaft Outer Bearing 2325-41 95 Clutch Jaw Lock Plug HU-864 96 Clutch Eccentric Shaft HU-857 97			
79 Motor Shaft Bearing K4U-589B * Motor Shaft Bearing Seal R10V-310 80 Intermediate Gear K4U-364 81 Intermediate Gear Bushing K4U-363 82 Intermediate Gear Bushing Retainer K4U-362 83 Fiber Washer K4U-871 84 Gear Case K4U-353A 85 Gear Case K4U-353A 86 Lock Washer (10) D10-322 87 Gear Cover K4U-352 88 Grease Fitting 23-188 90 Clutch Jaw Lock Ball G601-65 91 Clutch Jaw Lock Bring G601-65 91 Clutch Jaw Lock Spring HU-864 93 Drive Shaft Inner Bearing 2325-41 94 Drive Shaft Outer Bearing 2325-41 94 Drive Shaft Outer Bearing 2325-41 95 Clutch Lecentric Roller HU-857 97 Clutch Eccentric Roller HU-858 98 Clutch Eccentric Pin HU-859 99	• •	,	
* Motor Shaft Bearing Seal R10V-310 80 Intermediate Gear K4U-364 81 Intermediate Gear Bushing K4U-363 82 Intermediate Gear Bushing Retainer K4U-362 83 Fiber Washer K4U-371 84 Gear Case K4U-353A 85 Gear Case Screw (10) 215-148 86 Lock Washer (10) D10-322 87 Gear Cover K4U-352 88 Grease Fitting 23-188 89 Drive Shaft K4U-352 90 Clutch Jaw Lock Ball G601-65 91 Clutch Jaw Lock Spring K4U-863 92 Clutch Jaw Lock Plug HU-864 93 Drive Shaft Outer Bearing 2325-41 94 Drive Shaft Outer Bearing 215-63 95 Clutch Iam K4U-568 96 Clutch Eccentric Shaft HU-857 97 Clutch Eccentric Pin Lock Screw HU-859 98 Clutch Eccentric Pin Lock Screw HU-860			
Reference		1	
81 Intermediate Gear Bushing K4U-363 82 Intermediate Gear Bushing Retainer K4U-362 83 Fiber Washer K4U-371 84 Gear Case K4U-353A 85 Gear Case Screw (10) 215-148 86 Lock Washer (10) D10-322 87 Gear Cover K4U-352 88 Grease Fitting 23-188 89 Drive Shaft K4U-358 90 Clutch Jaw Lock Ball G601-65 91 Clutch Jaw Lock Spring K4U-363 92 Clutch Jaw Lock Plug HU-864 93 Drive Shaft Inner Bearing 2325-41 94 Drive Shaft Outer Bearing 215-63 95 Clutch Jaw K4U-568 96 Clutch Eccentric Roller HU-857 97 Clutch Eccentric Roller HU-859 98 Clutch Eccentric Pin HU-860 100 Clutch Lever HU-866 101 Clutch Lever HU-865 102 Latc	80	1	
82 Intermediate Gear Bushing Retainer K4U-362 83 Fiber Washer . K4U-871 84 Gear Case . K4U-873A 85 Gear Case Screw (10) . 215-148 86 Lock Washer (10). D10-322 87 Gear Cover . K4U-352 88 Grease Fitting . 23-188 89 Drive Shaft . K4U-358 90 Clutch Jaw Lock Ball . G601-65 91 Clutch Jaw Lock Spring . K4U-863 92 Clutch Jaw Lock Plug . HU-864 ● 93 Drive Shaft Inner Bearing . 2375-41 ● 94 Drive Shaft Outer Bearing . 215-63 86 Clutch Jaw . K4U-568 97 Clutch Lecentric Shaft . HU-857 98 Clutch Eccentric Roller . HU-858 99 Eccentric Pin . HU-859 99 Eccentric Pin Lock Screw . HU-860 100 Clutch Lever . HU-565 101 Clutch Latch . HU-565 102 Latch Spring . HU-567 103 Clutch Lever Pin . HU-865 105 Base Bolt (8) . K6U-775 106 Base Bolt Nut (8) . DU-562 107 Base Bolt Lock Washer . D02-321 108 Grease Plug (2) . 225R-165 109 3/b" Lock Washer . D02-321 110 Drive Shaft Nut Lock . 215-73 111 Drive Shaft Nut Lock . 215-74			
83 Fiber Washer. K4U-871 84 Gear Case (AU-353A) 85 Gear Case Screw (10) 215-148 86 Lock Washer (10). D10-322 87 Gear Cover. K4U-352 88 Grease Fitting. 23-188 89 Drive Shaft (K4U-358) 90 Clutch Jaw Lock Ball (G601-65) 91 Clutch Jaw Lock Spring (K4U-863) 92 Clutch Jaw Lock Plug (Hu-864) 93 Drive Shaft Inner Bearing (2325-41) 94 Drive Shaft Outer Bearing (2325-41) 95 Clutch Jaw (K4U-868) 96 Clutch Jaw (K4U-868) 97 Clutch Lecentric Shaft (HU-857) 97 Clutch Eccentric Roller (HU-858) 98 Clutch Eccentric Pin (Hu-859) 99 Eccentric Pin Lock Screw (HU-860) 100 Clutch Lever (HU-566) 101 Clutch Latch (HU-566) 102 Latch Spring (HU-867) 103 Clutch Lever Pin (HU-865) 104 Eccentric Shaft Lock Screw (HU-865) 105 Base Bolt (8) (K6U-775) 106 Base Bolt (8) (K6U-775) 107 Base Bolt (8) (D1-692) 108 Grease Plug (2) (22SR-165) 109 3/8 Lock Washer (D1-97) 101 Drive Shaft Nut Lock (215-73) 111 Drive Shaft Nut Lock (215-74)			
84 Gear Case K4U-353A 85 Gear Case Screw (10) 215-148 86 Lock Washer (10) D10-322 87 Gear Cover K4U-352 88 Grease Fitting 23-188 89 Drive Shaft K4U-358 90 Clutch Jaw Lock Ball G601-65 91 Clutch Jaw Lock Spring K4U-863 92 Clutch Jaw Lock Phug HU-864 93 Drive Shaft Inner Bearing 2325-41 94 Drive Shaft Outer Bearing 215-63 95 Clutch Jaw K4U-568 Clutch Jaw K4U-568 Clutch Eccentric Shaft HU-857 97 Clutch Eccentric Roller HU-857 97 Clutch Eccentric Pin HU-858 98 Clutch Eccentric Pin HU-860 100 Clutch Lever HU-860 101 Clutch Latch HU-865 102 Latch Spring HU-865 103 Clutch Lever Pin HU-865 104 Eccentric Shaft Lock Screw HU-865 105		1	
85 Gear Case Screw (10) 215-148 86 Lock Washer (10). D10-322 87 Gear Cover K4U-352 88 Grease Fitting 23-188 89 Drive Shaft. K4U-358 90 Clutch Jaw Lock Ball. G601-65 91 Clutch Jaw Lock Spring K4U-863 92 Clutch Jaw Lock Plug HU-864 ● 93 Drive Shaft Inner Bearing 2325-41 ● 94 Drive Shaft Outer Bearing 1215-63 95 Clutch Jaw K4U-568 Clutch Jaw K4U-568 6 Clutch Eccentric Shaft HU-857 97 Clutch Eccentric Roller HU-858 98 Clutch Eccentric Pin HU-859 99 Eccentric Pin Lock Screw HU-860 100 Clutch Lever HU-565 101 Clutch Latch HU-565 102 Latch Spring HU-567 103 Clutch Lever Pin HU-865 104 Eccentric Shaft Lock Screw HU-865 105 Base Bolt (8). K6U-775 106 Base Bolt Nut (8). DU-562 107 Base Bolt Lock Washer (8). DU-692 108 Grease Plug (2). 22SR-165 109 ³% Lock Washer (9). Drive Shaft Nut Lock 215-73 111 Drive Shaft Nut Lock 215-74			
86 Lock Washer (10). D10-322 87 Gear Cover. K4U-352 88 Grease Fitting. 23-188 89 Drive Shaft K4U-358 90 Clutch Jaw Lock Ball G601-65 91 Clutch Jaw Lock Spring K4U-863 92 Clutch Jaw Lock Plug HU-864 93 Drive Shaft Inner Bearing 2325-41 94 Drive Shaft Outer Bearing 215-63 95 Clutch Jaw K4U-568 96 Clutch Eccentric Shaft HU-857 97 Clutch Eccentric Roller HU-858 98 Clutch Eccentric Pin HU-859 99 Eccentric Pin Lock Screw HU-860 100 Clutch Lever HU-565 101 Clutch Latch HU-565 102 Latch Spring HU-567 103 Clutch Lever Pin HU-861 104 Eccentric Shaft Lock Screw HU-865 105 Base Bolt Nut (8) DU-562 107 Base Bolt			
87 Gear Cover K4U-352 88 Grease Fitting 23-188 89 Drive Shaft K4U-358 90 Clutch Jaw Lock Ball G601-65 91 Clutch Jaw Lock Spring K4U-863 92 Clutch Jaw Lock Plug HU-864 ● 93 Drive Shaft Inner Bearing 2325-41 ● 94 Drive Shaft Outer Bearing 1215-63 95 Clutch Jaw K4U-568 96 Clutch Eccentric Shaft HU-857 97 Clutch Eccentric Roller HU-859 98 Clutch Eccentric Pin HU-859 99 Eccentric Pin Lock Screw HU-850 100 Clutch Lever HU-565 101 Clutch Latch HU-565 102 Latch Spring HU-565 103 Clutch Lever Pin HU-860 104 Eccentric Shaft Lock Screw HU-860 105 Base Bolt K0! HU-860 106 Clutch Lever Pin HU-861 107 Base Bolt Nut (8) DU-562 108 Grease Plug (2) 22SR-165 109 3/8" Lock Washer Dorve Shaft Nut Lock 215-73 111 Drive Shaft Nut Lock 215-73 111 Drive Shaft Nut Lock 215-74			
88 Grease Fitting. 23-188 89 Drive Shaft			
89 Drive Shaft K4U-358 90 Clutch Jaw Lock Ball G601-65 91 Clutch Jaw Lock Spring K4U-863 92 Clutch Jaw Lock Plug HU-864 93 Drive Shaft Inner Bearing 2325-41 94 Drive Shaft Outer Bearing 215-63 95 Clutch Jaw K4U-568 96 Clutch Eccentric Shaft HU-857 97 Clutch Eccentric Roller HU-858 Clutch Eccentric Pin HU-859 92 Eccentric Pin Lock Screw HU-860 100 Clutch Lever HU-565 101 Clutch Lever HU-565 102 Latch Spring HU-567 103 Clutch Lever Pin HU-861 104 Eccentric Shaft Lock Screw HU-865 105 Base Bolt Rol (8) K6U-775 106 Base Bolt Nut (8) DU-562 107 Base Bolt Lock Washer (8) D01-692 108 Grease Plug (2) 22SR-165 109 3/g" Lock Washer D02-321 100 Drive Shaft Nut Lock			
90 Clutch Jaw Lock Ball G601-65 91 Clutch Jaw Lock Spring K4U-863 92 Clutch Jaw Lock Plug HU-864 ● 93 Drive Shaft Inner Bearing 2325-41 ● 94 Drive Shaft Outer Bearing 1215-63 95 Clutch Jaw K4U-568 96 Clutch Eccentric Shaft HU-857 97 Clutch Eccentric Roller HU-858 98 Clutch Eccentric Pin HU-859 99 Eccentric Pin Lock Screw HU-860 100 Clutch Lever HU-565 101 Clutch Lever HU-565 101 Clutch Lever HU-566 102 Latch Spring HU-567 103 Clutch Lever Pin HU-865 104 Eccentric Shaft Lock Screw HU-865 105 Base Bolt (8) K6U-775 106 Base Bolt Nut (8) DU-562 107 Base Bolt Lock Washer (8) D01-692 108 Grease Plug (2) 22SR-165 109 3/6" Lock Washer D02-321 110 Drive Shaft Nut Lock 215-73 111 Drive Shaft Nut Lock 215-73 111 Drive Shaft Nut Lock 215-73 111 Drive Shaft Nut Lock 215-73			
91 Clutch Jaw Lock Spring K4U-863 92 Clutch Jaw Lock Plug HU-864 ● 93 Drive Shaft Inner Bearing 2325-41 ● 94 Drive Shaft Outer Bearing 215-63 95 Clutch Jaw K4U-568 96 Clutch Eccentric Shaft HU-857 97 Clutch Eccentric Roller HU-858 98 Clutch Eccentric Pin HU-859 99 Eccentric Pin Lock Screw HU-860 100 Clutch Lever HU-565 101 Clutch Latch HU-566 102 Latch Spring HU-567 103 Clutch Lever Pin HU861 104 Eccentric Shaft Lock Screw HU-865 105 Base Bolt (8) K6U-775 106 Base Bolt Nut (8) DU-562 107 Base Bolt Lock Washer (8) D01-692 108 Grease Plug (2) 22SR-165 109 3/8 Lock Washer D02-321 110 Drive Shaft Nut Lock 215-73 111 Drive Shaft Nut Lock 215-74			
92 Clutch Jaw Lock Plug HU-864 93 Drive Shaft Inner Bearing 2325-41 94 Drive Shaft Outer Bearing 215-63 95 Clutch Jaw K4U-568 96 Clutch Eccentric Shaft HU-857 77 Clutch Eccentric Roller HU-858 98 Clutch Eccentric Pin HU-859 99 Eccentric Pin Lock Screw HU-860 100 Clutch Lever HU-565 101 Clutch Latch HU-565 102 Latch Spring HU-567 103 Clutch Lever Pin HU861 104 Eccentric Shaft Lock Screw HU-865 105 Base Bolt (8) K6U-775 106 Base Bolt Nut (8) DU-562 107 Base Bolt Nut (8) DU-562 108 Grease Plug (2) 22SR-165 109 3/8" Lock Washer DO2-321 110 Drive Shaft Nut Lock 215-73 111 Drive Shaft Nut Lock 215-74			
● 93 Drive Shaft Inner Bearing 2325-41 ● 94 Drive Shaft Outer Bearing 215-63 95 Clutch Jaw K4U-568 96 Clutch Eccentric Shaft HU-857 97 Clutch Eccentric Roller HU-858 98 Clutch Eccentric Pin HU-859 99 Eccentric Pin Lock Screw HU-860 100 Clutch Lever HU-565 101 Clutch Latch HU-566 102 Latch Spring HU-567 103 Clutch Lever Pin HU861 104 Eccentric Shaft Lock Screw HU-865 105 Base Bolt Nut (8) K6U-775 106 Base Bolt Nut (8) DU-562 107 Base Bolt Lock Washer (8) D01-692 108 Grease Plug (2) 22SR-165 109 3/8" Lock Washer D02-321 110 Drive Shaft Nut 215-73 111 Drive Shaft Nut Lock 215-74		•	K4U-863
● 94 Drive Shaft Outer Bearing 215-63 95 Clutch Jaw K4U-568 96 Clutch Eccentric Shaft HU-857 97 Clutch Eccentric Roller HU-858 98 Clutch Eccentric Pin HU-859 99 Eccentric Pin Lock Screw HU-860 100 Clutch Lever HU-565 101 Clutch Latch HU-566 102 Latch Spring HU-567 103 Clutch Lever Pin HU861 104 Eccentric Shaft Lock Screw HU-865 105 Base Bolt (8) K6U-775 106 Base Bolt Nut (8) DU-562 107 Base Bolt Lock Washer (8) D01-692 108 Grease Plug (2) 22SR-165 109 3/g" Lock Washer D02-321 10 Drive Shaft Nut 215-73 111 Drive Shaft Nut Lock 215-74			HU-864
95 Clutch Jaw K4U-568 96 Clutch Eccentric Shaft HU-857 97 Clutch Eccentric Roller HU-858 98 Clutch Eccentric Pin HU-859 99 Eccentric Pin Lock Screw HU-860 100 Clutch Lever HU-565 101 Clutch Latch HU-566 102 Latch Spring HU-567 103 Clutch Lever Pin HU861 104 Eccentric Shaft Lock Screw HU-865 105 Base Bolt (8) K6U-775 106 Base Bolt Nut (8) DU-562 107 Base Bolt Lock Washer (8) DU-562 108 Grease Plug (2) 22SR-165 109 3/8" Lock Washer D02-321 10 Drive Shaft Nut 215-73 111 Drive Shaft Nut Lock 215-74			2325-41
96 Clutch Eccentric Shaft HU-857 97 Clutch Eccentric Roller HU-858 98 Clutch Eccentric Pin HU-859 99 Eccentric Pin Lock Screw HU-860 100 Clutch Lever HU-565 101 Clutch Latch HU-566 102 Latch Spring HU-567 103 Clutch Lever Pin HU861 104 Eccentric Shaft Lock Screw HU-865 105 Base Bolt (8) K6U-775 106 Base Bolt Nut (8) DU-562 107 Base Bolt Lock Washer (8) D01-692 108 Grease Plug (2) 22SR-165 109 3/8" Lock Washer D02-321 110 Drive Shaft Nut 215-73 111 Drive Shaft Nut Lock 215-74	94	Drive Shaft Outer Bearing	215-63
97 Clutch Eccentric Roller HU-858 98 Clutch Eccentric Pin HU-859 99 Eccentric Pin Lock Screw HU-860 100 Clutch Lever HU-565 101 Clutch Latch HU-566 102 Latch Spring HU-567 103 Clutch Lever Pin HU861 104 Eccentric Shaft Lock Screw HU-865 105 Base Bolt (8) K6U-775 106 Base Bolt Nut (8) DU-562 107 Base Bolt Lock Washer (8) D01-692 108 Grease Plug (2) 22SR-165 109 3/8" Lock Washer D02-321 110 Drive Shaft Nut 215-73 111 Drive Shaft Nut Lock 215-74	95	Clutch Jaw	K4U-568
98 Clutch Eccentric Pin HU-859 99 Eccentric Pin Lock Screw HU-860 100 Clutch Lever HU-565 101 Clutch Latch HU-566 102 Latch Spring HU-567 103 Clutch Lever Pin HU861 104 Eccentric Shaft Lock Screw HU-865 105 Base Bolt (8) K6U-775 106 Base Bolt Nut (8) DU-562 107 Base Bolt Lock Washer (8) D01-692 108 Grease Plug (2) 22SR-165 109 3/8" Lock Washer D02-321 110 Drive Shaft Nut 215-73 111 Drive Shaft Nut Lock 215-74	96	Clutch Eccentric Shaft	HU-857
99 Eccentric Pin Lock Screw HU-860 100 Clutch Lever HU-565 101 Clutch Latch HU-566 102 Latch Spring HU-567 103 Clutch Lever Pin HU861 104 Eccentric Shaft Lock Screw HU-865 105 Base Bolt (8) K6U-775 106 Base Bolt Nut (8) DU-562 107 Base Bolt Lock Washer (8) D01-692 108 Grease Plug (2) 22SR-165 109 3/8" Lock Washer D02-321 110 Drive Shaft Nut 215-73 111 Drive Shaft Nut Lock 215-74	97	Clutch Eccentric Roller	HU-858
100 Clutch Lever HU-565 101 Clutch Latch HU-566 102 Latch Spring HU-567 103 Clutch Lever Pin HU861 104 Eccentric Shaft Lock Screw HU-865 105 Base Bolt (8) K6U-775 106 Base Bolt Nut (8) DU-562 107 Base Bolt Lock Washer (8) D01-692 108 Grease Plug (2) 22SR-165 109 3/8" Lock Washer D02-321 110 Drive Shaft Nut 215-73 111 Drive Shaft Nut Lock 215-74	98	Clutch Eccentric Pin	HU-859
100 Clutch Lever HU-565 101 Clutch Latch HU-566 102 Latch Spring HU-567 103 Clutch Lever Pin HU861 104 Eccentric Shaft Lock Screw HU-865 105 Base Bolt (8) K6U-775 106 Base Bolt Nut (8) DU-562 107 Base Bolt Lock Washer (8) D01-692 108 Grease Plug (2) 22SR-165 109 3/8" Lock Washer D02-321 110 Drive Shaft Nut 215-73 111 Drive Shaft Nut Lock 215-74	99	Eccentric Pin Lock Screw	HU-860
102 Latch Spring HU-567 103 Clutch Lever Pin HU861 104 Eccentric Shaft Lock Screw HU-865 105 Base Bolt (8) K6U-775 106 Base Bolt Nut (8) DU-562 107 Base Bolt Lock Washer (8) D01-692 108 Grease Plug (2) 22SR-165 109 3/8" Lock Washer D02-321 110 Drive Shaft Nut 215-73 111 Drive Shaft Nut Lock 215-74	100		HU-565
102 Latch Spring HU-567 103 Clutch Lever Pin HU861 104 Eccentric Shaft Lock Screw HU-865 105 Base Bolt (8) K6U-775 106 Base Bolt Nut (8) DU-562 107 Base Bolt Lock Washer (8) D01-692 108 Grease Plug (2) 22SR-165 109 3/8" Lock Washer D02-321 110 Drive Shaft Nut 215-73 111 Drive Shaft Nut Lock 215-74	101	Clutch Latch	HU-566
103 Clutch Lever Pin HU861 104 Eccentric Shaft Lock Screw HU-865 105 Base Bolt (8) K6U-775 106 Base Bolt Nut (8) DU-562 107 Base Bolt Lock Washer (8) D01-692 108 Grease Plug (2) 22SR-165 109 3/8" Lock Washer D02-321 110 Drive Shaft Nut 215-73 111 Drive Shaft Nut Lock 215-74	102	Latch Spring	HU-567
104 Eccentric Shaft Lock Screw HU-865 105 Base Bolt (8) K6U-775 106 Base Bolt Nut (8) DU-562 107 Base Bolt Lock Washer (8) D01-692 108 Grease Plug (2) 22SR-165 109 3/8" Lock Washer D02-321 110 Drive Shaft Nut 215-73 111 Drive Shaft Nut Lock 215-74	103		HU861
105 Base Bolt (8) K6U-775 106 Base Bolt Nut (8) DU-562 107 Base Bolt Lock Washer (8) D01-692 108 Grease Plug (2) 22SR-165 109 3/8" Lock Washer D02-321 110 Drive Shaft Nut 215-73 111 Drive Shaft Nut Lock 215-74	104	Eccentric Shaft Lock Screw	HU-865
106 Base Bolt Nut (8) DU-562 107 Base Bolt Lock Washer (8) D01-692 108 Grease Plug (2) 22SR-165 109 3/8" Lock Washer D02-321 110 Drive Shaft Nut 215-73 111 Drive Shaft Nut Lock 215-74	105		K6U-775
107 Base Bolt Lock Washer (8) D01-692 108 Grease Plug (2) 22SR-165 109 3/8" Lock Washer D02-321 110 Drive Shaft Nut 215-73 111 Drive Shaft Nut Lock 215-74	106		-
108 Grease Plug (2) 22SR-165 109 3/8" Lock Washer D02-321 110 Drive Shaft Nut 215-73 111 Drive Shaft Nut Lock 215-74	107	1	
109 3/8" Lock Washer D02-321 110 Drive Shaft Nut 215-73 111 Drive Shaft Nut Lock 215-74			
110 Drive Shaft Nut 215-73 111 Drive Shaft Nut Lock 215-74	109		
111 Drive Shaft Nut Lock			
	112	Drum Bearing Retainer (2).	K4U-340

^{*} Not illustrated.

To keep downtime to a minimum, it is desirable to have on hand certain repair parts. We recommend that you stock
one (pair or set) of each part indicated by a bullet (●) for every four tools in service.

BRAKE PARTS

PART NUMBER FOR ORDERING _

	Brake Band Assembly	K5U-A152A
115	Brake Band	K5U-152A
116	Brake Lining	K4U-155
117	Brake Lining Short Rivet (16)	K4U-156
118	Brake Lining Long Rivet (17)	235-98
119	Brake Support Spring Bracket	K4U-161A
120	Spring Bracket Rivet (2)	107-153
120	Brake Shoe Rivet (13)	KU-542
● 121	Brake Shoe	K5U-145
122	Brake Shoe Rivet (9)	KU-542
118	Brake Lining Long Rivet (12)	235-98
123	Brake Lever Bracket	K5U-193
124	Brake Lever Bracket Rivet (5)	107-153
125	Brake Lining Long Rivet (5)	235-98
● 126	Brake Handle	107-151
127	Brake Handle Pin	107-149
128	Brake Handle Pin Cotter (2)	107-146
129	Brake Yoke	K4U-159
130	Brake Adjusting Screw	107-158
131	Brake Shoe Long Pin	107-147
132	Brake Shoe Pin Cotter (2)	D02-330
133	Brake Anchor	K4U-206
134	Brake Anchor Nut	HU-776
135	Brake Anchor Lock Washer	A-67
136	Brake Support Screw	K4U-162
137	Brake Support Screw Jam Nut	G7-18
138	Brake Support Screw Washer	K4U-343
139	Brake Support Spring	T03-119
140	Brake Lever Bracket Pin	107-148
*	Bracket Pin Cotter	107-146
	I was the same and	

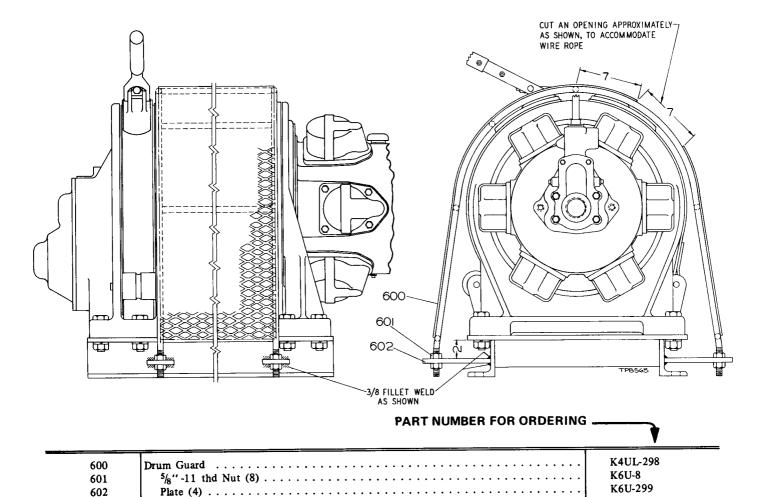
^{*} Not illustrated.

PARTS WITH PROTECTIVE COATING

All exposed parts originally furnished on your ODR Winch were given a special protective coating to help prevent rust and corrosion. If you are replacing a part that originally had this protective coating, and want the new part to be specially coated, it must be so specified on the order. Unless so specified on the order, parts furnished as repair items will not have the special protective coating.

[•] To keep downtime to a minimum, it is desirable to have on hand certain repair parts. We recommend that you stock one (pair or set) of each part indicated by a bullet (●) for every four tools in service.

DRUM GUARDS

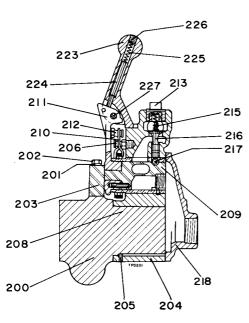


REMOTE CONTROL AND AUTOMATIC BRAKE

Remote Control and Automatic Brake Conversion Kits are available for Winches not so equipped. Contact your nearest Ingersoll-Rand Office or Authorized Distributor. For installation instructions, order Form 6466.

The following listings of parts apply to those Winches originally equipped with Remote Control and/or Automatic Brake.

REMOTE CONTROL PARTS



231 236 233 234 232 230

Remote Control Valve Chest Assembly

Remote Control Block Assembly

PART NUMBER FOR ORDERING

	Remote Control Block Assembly	
	for Winch with Standard Brake	KU-A685
	for Winch with Automatic Brake	KU-B685
200	Remote Control Block	KU-685
201	3/8" Lock Washer (2)	D02-321
202	Control Arm Retainer Screw (2)	HU-865
203	Control Arm Retainer	HU-687
204	Control Block Valve Chest	KU-876A
205	Bushing Key	HU-538
*	Brake Inlet Plug	D02-402
206	Throttle Lever Spring Stop Pin	D02-553
208	Control Block Reverse Valve Bushing	KU-945
*	Grease Fitting (2)	23-188
209	Control Block Reverse Valve	
	for Winch with Standard Brake	KU-944
	for Winch with Automatic Brake	KU-744
210	Control Block Throttle Lever Spring	KU-412
211	Control Block Throttle Arm	KU-555A
212	Throttle Lever Spring Stop Pin	D02-553
213	Control Block Throttle Valve Cap	KU-943
215	Control Block Throttle Valve Spring	HU-942
216	Control Block Poppet Throttle Valve	KU-940
217	Control Block Throttle Valve Ball	D10-280
218	Control Block Valve Chest Cover	KU-546A
223	Control Block Throttle Lever	HU-556
224	Throttle Lever Latch	HU-869
225	Latch Spring	HU-567
226	Throttle Lever Set Screw	HU-842
227	Throttle Lever Pin	HU-870
*	Throttle Lever Pin Cotter (2)	D02-524

^{*} Not illustrated.

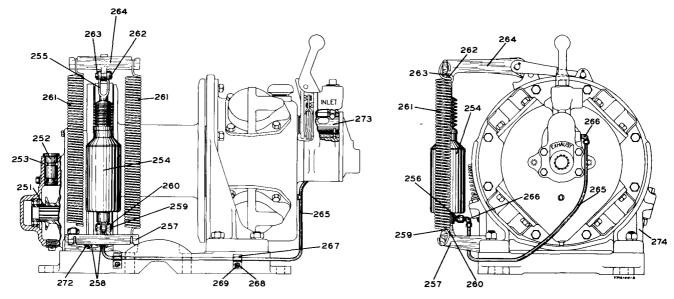
REMOTE CONTROL PARTS (Continued)

PART NUMBER FOR ORDERING.

2 30	Remote Control Valve Chest	K5M-545
231	Rotary Valve Bushing	K5M-525S
232	Bushing Key	HU-538
233	Rotary Valve	
	for Overwinding Winch	KU-526A
	for Underwinding Winch	KU-526RA
234	Large Valve Drive Pin	KU-527
235	Small Valve Drive Pin (2)	HU-527
236	Remote Control Valve Chest Cover	KX-546
*	Valve Chest Screw (4)	KU-548
*	1/2" Lock Washer (4)	D10-322

^{*} Not illustrated.

AUTOMATIC BRAKE PARTS

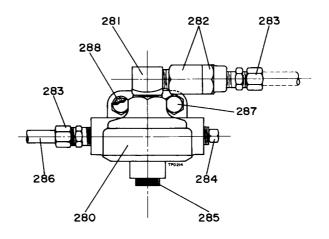


PART NUMBER FOR ORDERING.

		<u> </u>
251	Clutch Jaw Spacer	K4U-712
252	Gear Cover Plug	HU-728
253	Gear Cover Plug Seal	HU-730
254	Brake Cylinder	HU-720
255	Brake Cylinder Yoke	HU-719A
256	Brake Connection Bushing	HU-547
*	Brake Cylinder Bushing	HU-771
257	Brake Cylinder Bracket	K4U-721
258	Brake Cylinder Bracket Cap Screw (2)	HU-723
259	Brake Cylinder Bracket Pin	HU-870
260	Bracket Pin Cotter (2)	D02-524
261	Brake Spring (2)	K4U-726
262	Yoke Pin	22-720
263	Yoke Pin Cotter	D02-330
264	Automatic Brake Lever	K4U-718
265	Brake Pipe	K4UL-401
266	Brake Pipe Elbow (2)	K4U-400
267	Brake Pipe Strap (2)	HU-727
268	Strap Screw (2)	J-376
269	1/4" Lock Washer (2)	L01-67
272	1/2" Lock Washer	D10-322
273	Automatic Brake Reverse Valve	KU-744
274	Motor Mounting Bracket	K4U-502
*	Brake Cylinder Bracket Bolt (3/4"-10 thd. x 4" long)	K6U-775

^{*} Not illustrated.

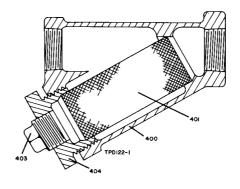
BRAKE EXHAUST VALVE PARTS



PART NUMBER FOR ORDERING __

	Brake Exhaust Valve Assembly	K4U-A733
280	Brake Exhaust Valve	HU-733
281	Exhaust Valve Elbow	HU-745
282	Brake Air Strainer Assembly	R0B2-A565
283	Brake Connection	K4U-711
284	1/4" Pipe Plug	D02-402
285	Orifice Plug	HU-732
286	Exhaust Valve Pipe	K4U-731
287	Exhaust Valve Cap Screw (2)	R55H-473
288	5/ ₁₆ " Lock Washer (2)	T11-58
266	Brake Pipe Elbow	K4U-400

AIR STRAINER

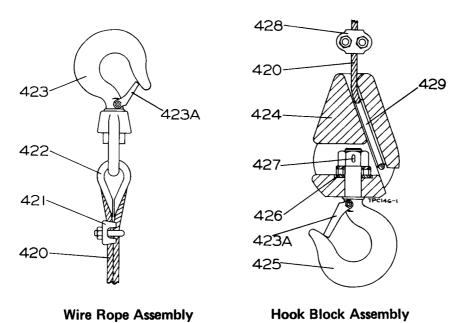


PART NUMBER FOR ORDERING_

400	Air Strainer Assembly	K4U-A267AT
401	Air Strainer Assembly	K4U-61AT
403	Air Strainer Plug	22SR-165
404	Air Strainer Cap	K4U-268AT
*	Air Strainer Cap	KKM-286

^{*} Not illustrated.

WIRE ROPE AND FITTINGS



	PART NUMBER F	OR ORDERING	ì
1	↓	↓	,

		For Use With ³ /s" Dia. Wire Rope	For Use With 1/2" Dia. Wire Rope	For Use With 9/16" Dia. Wire Rope	For Use With 5/8" Dia. Wire Rope
420	Wire Rope (specify length)	EU-372	215-372	K4U-372	235-372
	Wire Rope Fitting Assembly with Latch Hook	DU-AS601	K4U-AS601-1/2	K4U-AS601-9/16	K4U-AS601-5/8
421	Wire Rope Clamp (3)	D04-464	D20-375	D20-375	235-375
422	Rope Thimble	D10-721	215-602	K4U-602	K4U-602
423	Swivel Latch Type	D01C-S377	K4U-S601	K4U-S601	K4U-S601
*	Hook Latch Kit (individual parts not sold				
	separately) (for Latch Hook)	D01-S4055	D02-S4055		
	Hook Block Assembly	D02-A463A	D04-A463A		
424	Hook Block	D02-463A	D04-463A		
425	Hook and Nut	D02-304B	D04-304B		
426	Hook Bearing	D02-379A	D04-379A		
427	Hook Cotter	107-146	D02-438		
428	Wire Rope Clamp	D04-464	D20-375		
429	Wire Rope Wedge	D02-373	D02-373		

^{*} Not illustrated.

MUFFLER

	PART NUMBER FOR ORDERING	ightharpoons
	Muffler	KU-674
†	Muffler Nipple	KKM-286
†	Reducing Coupling	HU-677

[†] Not required except when Winch is equipped for Remote Control.

MAINTENANCE TOOLS

TOOL NUMBER FOR ORDERING	TOOL NAME FOR ORDERING	OPERATION
P25-228	Grease Gun	Lubrication.
K-27	Wire Rope Set Screw Wrench	Removing or installing the Wire Rope Set Screws (68) in the Rope Drum (67).
HU-932	Valve Chest Jack Bolt (2 required)	Removing the Valve Chest (10 or 230) from the Motor Case (1).
KU-933	Piston Ring Compressor	Compressing the Piston Rings (50 and 51) when installing the Cylinder (48).
23470	Throttle Valve Stem Reamer	Reaming the throttle valve stem hole in the Reverse Valve Bushing (13 or 208) after installing a new Bushing.
25670	Throttle Valve Seat Reamer	Refacing the seat for the Throttle Valve (20 or 216) in the Valve Chest (10 or 204).

Gearing Lubrication

Every sixty to ninety days, remove the Grease Plug (108) from the Gear Case (84) and note if the visible portion of the gears are coated with grease. If the gears appear to lack lubrication, add a small amount (about ½ pint) of the recommended grease. When reassembling a Winch, three pounds of grease are required.

Use Ingersoll-Rand Heavy Gear Grease No. 70. As a substitute, Ingersoll-Rand Light Grease No. 28 or a good quality No. 2 cup grease may be used.

For extremely low temperatures, Ingersoll-Rand Medium Gear Grease No. 75, low temperature grease or a heavy gear oil may be used. Note: Leakage will probably be experienced if heavy gear oil is used for normal temperatures.

Lubricate the Drum Gear occasionally by pushing a piece of hard stick or block grease ¾" to 1" (19mm to 25mm) long through the hole above the Drum Shaft Long Set Screw (75).

An Air Line Lubricator is recommended for use with this Winch. It will improve the efficiency of the Winch and prolong the life of the motor.

HOSE AND HOSE CONNECTIONS

Use $1-\frac{1}{2}$ " (38 mm) hose with a suitable hose fitting for attaching it to the inlet. Use of smaller hose and fittings will reduce the efficiency of the Winch.

MOUNTING

Mount the Winch so that the axis of the Rope Drum (67) is horizontal. Operation of the Winch with the axis of the Drum more than 10° from horizontal will result in lubrication difficulties, and the Wire Rope will tend to pile up on the low end of the Drum.

The Motor Case (1) can be rotated on the Motor Mounting Bracket (66) to any one of five different positions. When a Winch is shipped from the factory, the Motor Case is positioned for operation when the Winch is mounted upright on its base. Therefore, the Motor Case must be repositioned if the Winch is to be mounted with the Drain Plug (2) more than 25° off bottom vertical center. To change the position of the Motor Case:

- 1. Drain the oil.
- 2. Unscrew the Motor Case Screws (57).
- 3. Rotate the Motor Case to bring the Drain Plug as near bottom vertical center as possible.
- 4. Replace the Cap Screws.
- 5. Fill with oil.

The Winch sould not be operated with one of the Cylinders (48) at bottom vertical center.

MAINTENANCE INSTRUCTIONS

Apply the Wire Rope to wind on the Rope Drum in the direction indicated by the instruction plate on the Winch.

Adjust the brake so that considerable pressure is required to push the Brake Handle (126) past center for locking. Make adjustment by removing the Brake Shoe Long Pin (131) and rotating the Brake Adjusting Screw (130).

Remove the Throttle Valve Spring (21), Poppet Throttle Valve (20) and Throttle Valve Ball (22) from the Valve Chest (10) before attempting to withdraw the Reverse Valve (24) from the Reverse Valve Bushing (13).

The following procedure is recommended when replacement of the Rotary Valve Bushing (12) or Reverse Valve Bushing (13) is necessary:

- Unscrew the Valve Chest Screws (18) and remove the Valve Chest Cover (17).
- Screw a No. HU-932 Jack Bolt into each tapped lug on the Valve Chest (10) until the Jack Bolts contact the Motor Case (1). Turn each Bolt a little at a time to jack the Chest with assembled parts from the Motor Case.
- Unscrew the Throttle Valve (20) and remove the Spring (21), Poppet Throttle Valve (20) and Ball (22) from the Valve Chest (10).
- Withdraw the Rotary Valve (25) and Reverse Valve (24), and remove the Throttle Lever Spring (35).
- Support the face of the Valve Chest (10) that contacts the Motor Case (1), and press out the old Bushings with an arbor that will clear the Bushing Keys (11). Caution: Failure to use an arbor that will clear the Bushing Keys, or pressing the Bushings in the opposite direction than instructed, will destroy the Keys.
- Support the face of the Valve Chest (10) that contacts the Valve Chest Cover (17); align the keyslot in the new Reverse Valve Bushing with the Bushing Key (11), and press the Bushing into the Chest until the leading face of the Bushing is flush with the supported face of the Chest. Align the keyslot in the new Rotary Valve Bushing with the Bushing Key, and press the Bushing into the Chest until the bushing shoulder is flush with the supported face of the Chest.
- Insert the No. 23470 Throttle Valve Stem Reamer or a .505" (12.8mm) hand reamer through the throttle valve chamber in the Valve Chest, and ream the hole through the wall of the new Reverse Valve Bushing.
- Check the fit of the Rotary Valve (25) in the new Rotary Valve Bushing. If the Valve is tighter than a good running fit in the Bushing, lap in the Valve, using a fine grain lapping compound whose abrasive agent will break up rapidly. Remove all trace of the compound with kerosene after obtaining the desired fit.
- Check the fit of the Reverse Valve (24) in the new Reverse Valve Bushing. If the fit is too tight, ream the Bushing 1.875" (47.625mm). Caution: The Reverse Valve is chrome-plated; do not lap.
- Rotate the Reverse Valve in the Reverse Valve Bushing until the arrows on the two parts align, and install the Throttle Valve Ball, Poppet Throttle Valve, Spring and Cap.
- Install the Throttle Lever Spring (35) and Throttle Control Arm (28). 11.
- Align the holes through the Valve Chest (10) with those in the face of the Motor Case (1) and squarely start the protruding end of the Rotary Valve Bushing into the Case. Place a hardwood block on the chest face and press or drive in the Bushing until the Valve Chest contacts the Motor Case.

The two sections of the Crank (36) are matched before final machining, and the web of each section is stamped with an identification mark as AA17, CC21, XX19, etc. Only sections bearing identical marking can be used together. If more than one Crank is disassembled at one time, be sure only matched parts are assembled together.

Slide the Crank Pin Sleeve (39), plain end first, onto the crank pin when assembling the Crank (36).

Install the Connecting Rod Rings (44) so that the internally beveled ends are toward the Connecting Rods (43) when assembling the Crank (36).

San Leandro, Calif. 94577

•Atlanta, Ga.
111 Ingersoll-Rand Drive
Chamblee, Georgia 30341 *Newark, N. J. 28 Kennedy Blvd. East Brunswick, N. J. 08816 **★Chattanooga, Tenn.** 37408 1936 Central Ave. *San Francisco, Calif. 14299 Wicks Blvd. Ingersoll-Rand ●Chicago, III. 888 Industrial Drive Elmhurst, Illinois 60126 Tool & Hoist Division •Seattle, Wash. 98188 345 Andover Park East New Orleans, La. 70005 939 Lake Ave. Metairie **★Baton Rouge, La.** 70816 4252 Rhoda Drive 28 Kennedy Blvd. East Brunswick, N. J. 08816 *Norfolk, Va. 1431C Air Rail Ave. Virginia Beach, Va. 23455 *Cleveland, Ohio 44125 9257 Midwest Ave. *Freeport, Texas 77541 211 Park Place •Los Angeles, Calif. 90022 5533 East Olympic Blvd. *Birmingham, Ala. 35233 1308 4th Ave. South *Syracuse, N. Y. 13208 505 Factory Ave. ●Dallas, Texas 75247 8901 Directors Row Philadelphia, Pa.
 651 Park Ave.
 King of Prussia, Pa. 19406 •Hartford, Conn. 60 Progress Drive •Milwaukee, Wis. N84 W13540 Leon Rd. Menomonee Falls, Wis. 53051 eSt. Louis, Mo. 63132 1515 Page Industrial Blvd. Boston, Mass. 2 Kuniholm Dr. Holliston, Mass. 01746 Manchester, Conn. 06040 *Denver, Colo. 80207 5805 E. 39th Ave. •Houston, Texas 77001 6800 Sands Point, P.O. 1455 Pittsburgh, Pa. 15220 6 Parkway Ctr. *Tampa, Fla. 33609 3316 South Westshore Blvd ●Detroit, Mich. 22122 Telegraph Road Southfield, Mich. 48075 •Charlotte, N. C. 28208 4840 Wilmont Rd. *Indianapolis, Ind. 46268 5315 West 86th St. *Minneapolis, Minn. 55404 Corner Franklin & Cedar *Portland, Oregon 97214 240 S. E. Clay St. Washington, D. C. 20006 1666 K. St., N. W.

[●] Branch and All-Star S ★ All-Star Servicenter only Servicenter